CROSSWALKS / STREET CROSSINGS



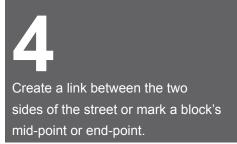
CROSSWALKS / STREET CROSSINGS GOALS



Appropriately locate street crossings in response to the anticipated traffic flow and convenience of the pedestrian.

Provide for pedestrian safety and comfort.

Increase the level of caution of pedestrians and motorists.

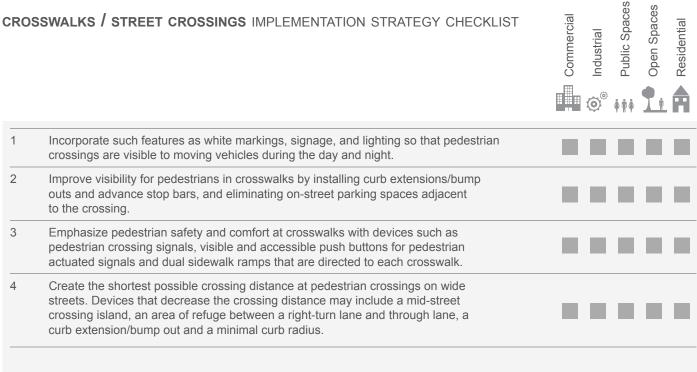






Ensure crosswalks are in compliance with Departments of Transportation and Public Works regulations.





CROSSWALKS / STREET CROSSINGS

1 Incorporate such features as white markings, signage, and lighting so that pedestrian crossings are visible to moving vehicles during the day and night.







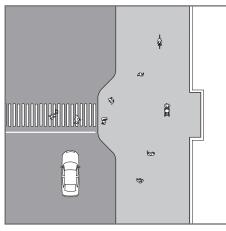


2 Improve visibility for pedestrians in crosswalks by installing curb extensions/bump outs and advance stop bars, and eliminating on-street parking spaces adjacent to the crossing.

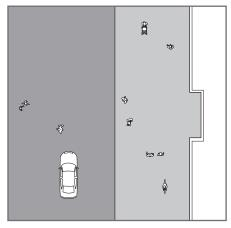








Not Recommended



CROSSWALKS / STREET CROSSINGS

Emphasize pedestrian safety and comfort at crosswalks with devices such as pedestrian crossing signals, visible and accessible push buttons for pedestrian actuated signals and dual sidewalk ramps that are directed to each crosswalk.







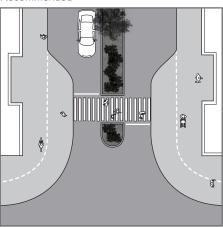


Create the shortest possible crossing distance at pedestrian crossings on wide streets. Devices that decrease the crossing distance may include a mid-street crossing island, an area of refuge between a right-turn lane and through lane, a curb extension/bump out and a minimal curb radius.





Recommended



Not Recommended

